Specification sheet

SWB310 series Automatic fast speed swing barrier

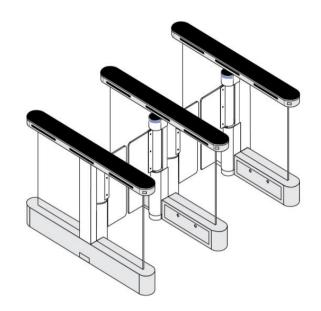
MAG

Date: 23 July 2022

General Description

SWB310 is designed to be slimmest of all pedestrian gate. Slim form factor save space and allow you to put more gates to digest higher traffic. Stylish design to elevate premium atmosphere of any building lobby. High speed motor is used to achieve faster pass through rate.

SWB310 offer wide and full clearance opening to allow pedestrian with luggage to pass through with comfort.



Features

1) Minimum maintenance

Use latest brushless DC motor with precision technology and improved gear that eliminate the need of changing carbon brush this reducing maintenance work.

2) Alarm notification

High performance IR sensor is used to detect potential attempt of tail-gating, illegal passing and pass through direction. Alarm red light and sound will notify possible unauthorized usage as following scenario:

- a) Detect second person tailgating behind the first person at minimum 10 cm distance coming from same direction.
- b) Detect second person coming from opposite direction.
- c) Detect first person did not flash card and attempt to go in

Standby - blue

Alarm - red

Opening (Valid access) - green

3) Double safety

Door will automatically reverse once safety IR detected obstacle or when a small force is detected blocking its motion. This prevents injury caused by door hitting people.

Built in *Automatic Safety Clutch* (ASC) technology that sense brute force and momentary disengage drive system when someone kick the door by force as vandalism attempt. This protects the motor and gearbox from being damage by the brute force. Doors will automatically realign themselves upon flashing a valid card.

4) Multiple access memory

If there are 3 person flashed card, gate will count 3 people to pass through before close the door.

5) Emergency evacuation

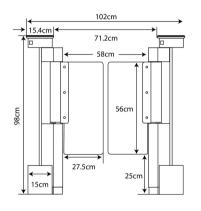
During power failure, door panel will open automatically to allow free pass through. In the event of emergency such as fire alarm, swing barrier can be manually triggered more than 3 sec to open permanently to allow fast evacuation.

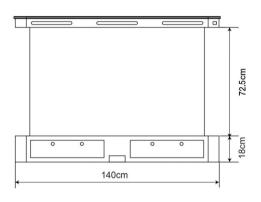
© 2022 SWB310 Swing Barrier 1

Technical specification

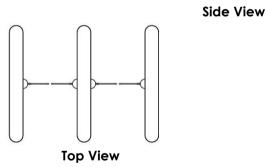
Description	Parameter
Body material	Acrylic glass, SS304 stainless steel 1.5mm
Door dimension (single panel)	275mm(W) x 560mm(H)
Door opening / closing speed	Programmable 0.4 to 1.5 sec
Optimal flow rate	20 to 25 people per minute
Power supply	AC220/110V±10%, 50/60Hz
Motor	DC Brushless Motor, 140W/24V
Input Connection	Dry contact pulse > 500ms
Working environment	Indoor only
Working temperature	-15°C - 60°C
Relative humidity	≤ 90%
Passage width	580mm
Gate door material	12mm acrylic
Cabinet dimension	1400(L) x 1020(W) x 980(H) mm
Power rating	10w (standby) / 40w (operation)
IP rating	IP 52

Dimension






Front View



Ordering info

SWB311 - Single door SWB312 - Dual door



Disclaimer

Applications that are described herein for any of these products are for illustrative purposes only. Drawing does not necessary reflect exact assembly/installation. MAG makes no representation or warranty that such applications will be suitable for the specified use without further testing or modification.

MAG reserves the right to make changes, without notice, in the products, including circuits, standard cells, and/or software, described or contained herein in order to improve design and/or performance. MAG assumes no responsibility or liability for the use of any of these products, conveys no license or title under any patent, copyright, or masks work right to these products, and makes no representations or warranties that these products are free from patent, copyright, or mask work right infringement, unless otherwise specified.

© MAG. All rights reserved. Date released: 23 July 2022

© 2022 SWB310 Swing Barrier 2