

## **DATA SHEET**

## **BDT9-18 – Capsule Pressure Gauge**

Badotherm capsule pressure gauge model BDT9-18 is available in standard ranges from 16mbar up to 600 mbar. The gauges are suitable for corrosive environments and gaseous media that will attack copper alloys. This pressure gauge is typically used for applications in the chemical, petro-chemical, oil & gas, power and utilities, machine building and general process industries



#### **DESIGN INFORMATION**

DESIGN NORM INGRESS PROTECTION
EN 837-3 IP54 per IEC 60529

## STANDARD MODEL MATERIAL SPECIFICATIONS

PROCESS CONNECTION CAPSULE CASE BEZEL

AISI316(L) AISI316 AISI304, bayonet AISI304, bayonet

MOVEMENT WINDOW POINTER DIAL

stainless steel glass aluminium, black aluminium, white with black markings

### **TECHNICAL SPECIFICATIONS**

	63 mm	100 mm	160 mm
Connection	1/4" BSP/NPT	1/2" BSP/NPT	1/2" BSP/NPT
Minimum range	16 mbar	16 mbar	16 mbar
Maximum range	600 mbar	600 mbar	600 mbar
Accuracy	1.6% FSV	1.6% FSV	1.6% FSV
Pointer	adjustable slotted	adjustable slotted	adjustable slotted
Mounting variations	A/B/C/D/E	A/B/C/D/E	A/B/C/D/E
Movement	zero adjustable	zero adjustable	zero adjustable
Free zero	•	•	•
Internal limit stop	-	-	-
Connection construction	screwed	screwed	screwed
Blow out	NBR	NBR	NBR
Compensation plug, material	NBR	NBR	NBR
Window gasket	NBR	NBR	NBR

## **SPECIAL EXECUTIONS**

BDT9-18-S casing and bezel in AISI316(L)

## **O**PTIONS

WINDOW laminated safety glass or plastic

PROCESS CONNECTION other
RESTRICTOR SCREW AISI316(L)
CLEANING oxygen service

CALIBRATION CERTIFICATES 5 points (rising and falling)

Accessories please check for matching accessories such as siphons (BDT42), snubbers (BDT45), swivel gauges

(BDT47), overpressure protectors (BDT49), diaphragm seals and instrument needle valves and manifolds



# **DATA SHEET**

# **BDT9-18 – Capsule Pressure Gauge**

### PRESSURE DETAILS

WORKING PRESSURE

steady	full scale value
fluctuating	0.9 x full scale value

### **TEMPERATURE DETAILS**

FILLING FLUID			
	ambient	process	
- without	-40°C to 90°C	100°C	

WINDOW	
	ambient
glass	<400°C
safety glass	<200°C
polycarbonate	<120°C

GASKETS	
	ambient
window NBR	<100°C
fill plug NBR	<100°C
fill plug HNBR	<150°C

## TEMPERATURE EFFECT

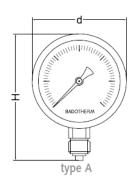
The variation of indication caused by the effect of temperature shall not exceed:

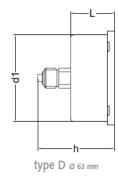
 $\pm$  0.08 x (ambient temperature – reference temperature)% of the span

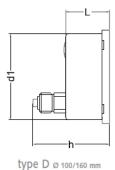
## MOUNTING VARIATIONS

- type A bottom connection, direct mounting
- type B back connection, panel mounting, clamp fixing
- type C bottom connection, surface mounting
- type D back connection, direct mounting
- type E back connection, panel mounting

## DRAWINGS







## DIMENSIONS

ns	d	d1	L	Н	h	weight
63	68	63	42	88	63	0.18 kg
100	110	100	49	142	82	0.53 kg
160	160	149	50	200	84	1.02 kg

All dimensions in mm