



BELANKO™ / NEW RANGE OF WIRING DEVICES







## 5IMPLE REASONS TO SWITCH TO BELANKO<sup>TM</sup>

With Belanko<sup>TM</sup>, simplicity is beauty. Now, discover 5 good reasons why Belanko<sup>TM</sup> should be your choice for wiring devices.

IDEAL CHO1CE	02
NEAT PREZENTATION	04
EASY & SAF <mark>3</mark> INSTALLATION	06
MORE FUNCTION4LITIES	08
WIDE AS50RTMENT	12




# IDEAL CH01CE

With Polanko<sup>TM</sup> switches perfe

With Belanko<sup>™</sup>, switches perform exactly the way you expect them to. Beyond performance, we give you a choice between large rockers and the conventional small one.


It is your choice. Either go with the small rockers that hold 1 to 6 gangs, or the large rockers that feature 1 to 4 gangs.




FUNCTIONAL AND RELIABLE
1 gang switch with small rocker



COMPACT AND VERSATILE
5 gang switch with small rocker



CONTEMPORARY AND APPEALING
1 gang switch with large rocker



AESTHETICS MEETS FUNCTION 4 gang switch with large rocker

#### Colour Plates

Something more to go along with?



SUBTLE BEIGE

2 gang switch with large

2 gang switch with large rocker and beige plate




#### DISTINCTIVE TAUPE

Double pole switch with red neon indicator and large rocker and taupe plate



# NEAT PRE2ENTATION



We know how important it is for professionals like you to deliver perfect installations fast – always. Because your goal is also our goal, we ensure that our switches are always neatly wrapped with a soft protection film.

You now enjoy peace of mind. Your switch stays clean and neat until it is delivered to the customer.



The soft protection film keeps the product safe from dust.



Only the soft protection film will get stained by the ongoing wall paintwork.



The result is a perfectly neat installation – every time.



# EASY & SAF3 INSTALLATION

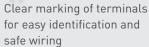


Fitting switches is probably only one of the many tasks that you have to undertake. By making sure that installation is safe and easy, you are left with more time to tackle other tasks.



### The safety features of Belanko $^{\text{TM}}$ wiring devices make installation both easy and safe.







Double entry for each terminal facilitates wiring



Wires are held in place with the clamping plate. This reduces the risk of damaging wires. The combination of double entry and clamping plate ensures long term reliability of the connection.

#### **Certified Quality**

Your safety is our top priority. That's why Belanko $^{TM}$  wiring devices are compliant with safety standards.





Need something extra? Belanko<sup>™</sup> has just that. We provide additional functions to suggest just a few more possibilities to meet your everyday lifestyle needs.

### For enhanced comfort, Belanko $^{\text{TM}}$ offers dimming solutions for complex lighting.



1000W Dimmer




1500W Dimmer

#### 1000W and 1500W Dimmers

These new 2-way Push ON/OFF Rotary dimmers can be associated with a switch for remote ON/OFF control from another point in the installation.

They memorise the last light level set before switch-off – and when switched on again, light level will be restored as previously memorised.




## MORE FUNCTION4LITIES

### 1500W dimmer Ideal for upgrade or retrofit

With the 1500W dimmer, upgrading of existing installations is really easy. It can be fitted in either 1 gang or 2 gang boxes, so that there is no need to change boxes in case of retrofit.



#### Safely connected to power – in different standards



13 A BS socket outlet, double pole, switched – whenever special safety is required



15 A US socket outlet, 2P + E



16 A German standard socket outlet, 2P + E

#### Socket protection IP44





The splash-proof cover for socket protection ensures IP44 with or without plug engaged.





Single TV socket, female

### Get connected with TV, telephone and data sockets

Complete with TV, telephone and data sockets, Belanko $^{\text{TM}}$  not only keeps you connected to power but also to the rest of the world.



Double RJ 11 socket




Double RJ 45 socket



# WIDE AS50RTMENT







1 gang, 1-way





1500W Push ON/OFF Rotary dimmer



Fan control





Single TV socket, "F" type



Double RJ 11 telephone socket



socket



Push-button with bell symbol



45 A Double pole switch



1000W Push ON/OFF Rotary dimmer



2 gang single pole BS switched socket outlet



1 gang BS switched socket outlet



Fused connection unit



Cable outlet

# PRODUCT CATALOGUE



#### single pole switches and push-buttons, small rocker

### **Belanko**<sup>TM</sup> single pole switches and push-buttons, large rocker











Colour: White T084 Material: Thermoplastic with glossy finish Dimensions:  $86\times86\times9.5$  mm (1 gang) /  $86\times146\times9.5$  mm (2 gang) Supplied with 2 screws M3.5 for BS boxes

10

6 170 11

Colour: White T084 Material: Thermoplastic with glossy finish Dimensions:  $86\times86\times9.5$  mm (1 gang) /  $86\times146\times9.5$  mm (2 gang) Supplied with 2 screws M3.5 for BS boxes

Supplied	with 2 scre	ews M3.5 for BS boxes
Pack	Cat.Nos	Single pole switches - small rocker
		Conform to BS EN 60669-1 and SASO No LIC 204803 $$
		10 AX - 250 V√
10	6 171 00	1 gang - 1-way switch
10	6 171 01	1 gang - 2-way switch
10	6 171 02	2 gang - 1-way switch
10	6 171 03	2 gang - 2-way switch
10	6 171 04	3 gang - 1-way switch
10	6 171 05	3 gang - 2-way switch
10	6 171 06	4 gang - 1-way switch
10	6 171 07	4 gang - 2-way switch
10	6 171 08	5 gang - 1-way switch
5	6 171 10	6 gang - 1-way switch
		Architrave
5	6 171 15	1 gang - 1-way
5	6 171 16	Bell push
		Push-button 4 A - 250 V $\sim$
10	6 171 11	Conform to BS EN 60669-1 and SASO No LIC 204803

Pack	Cat.Nos	Single pole switches - large rocker
		Conform to BS EN 60669-1 and SASO No LIC 204803
		10 AX - 250 V $\sim$
10	6 170 00	1 gang - 1-way switch
10	6 170 01	1 gang - 2-way switch
10	6 170 02	2 gang - 1-way switch
10	6 170 03	2 gang - 2-way switch
10	6 170 04	3 gang - 1-way switch
10	6 170 05	3 gang - 2-way switch
10	6 170 06	4 gang - 1-way switch
10	6 170 07	4 gang - 2-way switch
10	6 170 09	Intermediate switch
		20 AX - 250 V√
10	6 170 20	1 gang - 1-way
10	6 170 21	1 gang - 2-way
10	6 170 22	2 gang - 1-way
10	6 170 23	2 gang - 2-way
		Push-button 4 A - 250 V   Conform to DC 5N C0000 1 and CASO No. 110 2044000
		Conform to BS EN 60669-1 and SASO No LIC 204803
40	C 170 11	C/ Al Dallaccale

Bell push



#### double pole switches and cooker control unit





Colour: White T084 Material: Thermoplastic with glossy finish Dimensions:  $86\times86\times9.5$  mm (1 gang) /  $86\times146\times9.5$  mm (2 gang) Supplied with 2 screws M3.5 for BS boxes

6 170 76

#### Pack Cat.Nos Double pole switches Conform to BS EN 60669-1 20 A - 250 V $\sim$ Conform to SASO No LIC 204803 10 6 170 70 1 gang - 1-way switch + red neon indicator 10 6 170 71 1 gang - 1-way switch + red neon indicator + earth connection 1 gang - 1-way switch + red neon indicator + earth connection with "Water Heater" 6 170 72 10 marking 32 A - 250 V $\sim$ 10 6 170 74 1 gang - 1-way switch + red neon indicator, white rocker 45 A - 250 V $\sim$ Conform to SASO No LIC 204803 10 6 170 75 1 gang - 1-way switch 10 6 170 76 1 gang - 1-way switch + red neon indicator 5 6 170 77 2 gang - 1-way vertical switch + red neon indicator



#### Belanko™ dimmers and ventilation control





6 170 33

Colour: White T084 Material: Thermoplastic with glossy finish Dimensions:  $86\times86\times9.5$  mm (1 gang) /  $86\times146\times9.5$  mm (2 gang) Supplied with 2 screws M3.5 for BS boxes

Pa	ack	Cat.Nos	Dimmers
	1	6 170 30	Conform to BS EN 60669-1 and SASO No LIC 204803  600 W - 230 V 50 Hz 1 gang - 1-way 86 x 86 mm Rotary on/off dimmer
	1	6 170 31	1000 W (230 V) - 500 W (127 V) 50/60 Hz 1 gang - 2-way 86 x 86 mm Push on/off and rotary dimmer
	1	6 170 32	1500 W (230 V) - 750 W (127 V) 50/60 Hz 2 gang - 2-way 86 x 146 mm Push on/off and rotary dimmer Can be mounted on 1 gang or 2 gang boxes

#### **Ventilation control**

Conform to BS EN 60669-1 and SASO No LIC 204803

6 170 33



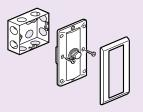
Fan control 250 V√ 50 Hz

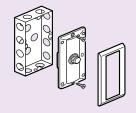


### Belanko<sup>TM</sup>

### Belanko<sup>TM</sup> ventilation control

#### ■ Fixing in 1 or 2 gang boxes - Dimmer Cat.No 6 170 32 - 1500 W



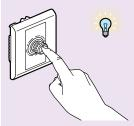


Preparation with 1-gang box

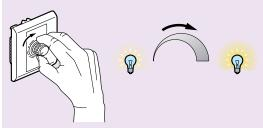
Preparation with 2-gang box

### ■ Choose your brightness adjustment - Dimmer Cat.Nos 6 170 31/0 32 - 1000 W / 1500 W


#### Push ON/OFF and rotary dimming



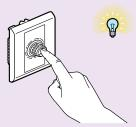
Push to turn ON



Rotate for brightness adjustment



Push to turn OFF When pushed OFF, the dimmer memorizes the light level for the next switching  $\ensuremath{\mathsf{ON}}$ 



Push ON
The light level will be restored as previously memorized

#### ■ Ventilation control Cat.No 6 170 33



Rotate to turn ON When turned ON the fan control works at full capacity. This ensures that the whole ventilation system - fan included - is effectively ON.



Rotate to reduce the speed



Rotate to turn OFF Going back to full capacity before turning OFF ensures that the whole ventilation system - and not only the fan - will be effectively switched OFF



#### television, telephone, data sockets and hotel equipment













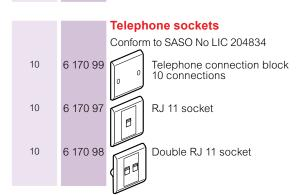


6 170 12

Colour: White T084

Material: Thermoplastic
Dimensions: 86 x 86 x 9.5 mm (1 gang) / 86 x 146 x 9.5 mm (2 gang)
Supplied with 2 screws M3.5 for BS boxes

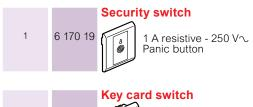
Pack	Cat.Nos	Television sockets
		Conform to SASO No LIC 204834
1	6 171 24	2 gang SCV outlet + TV-FM type F
10	6 171 21	Single TV socket, female
10	6 171 20	Single TV socket, "F" type
10	6 171 23	Double TV socket, female + "F" type



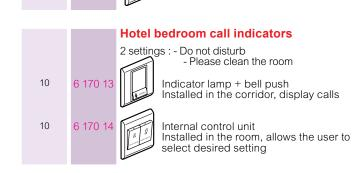
Pack	Cat.Nos	Data sockets
10	6 170 90	Conform to SASO No LIC 204834  RJ 45 Cat.5e UTP
10	6 170 91	RJ 45 Cat.6 UTP
10	6 170 92	Double RJ 45 Cat.6 UTP

Pack	Cat.Nos	Multistandard socket outlet
10	6 170 67	Conform to BS 1363-2 and SASO No LIC 204830  16 A -250 A/ 15 A - 127 V





6 170 12



removal

16 A - 230 - 50 Hz

Time delay of approx. 30s after card



#### socket outlets, fused connection units







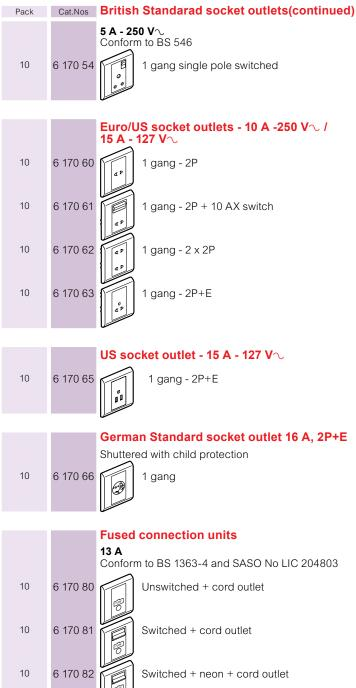


Colour: White T084

Material: Thermoplastic with glossy finish

Dimensions: 86 x 86 x 9.5 mm (1 gang) / 86 x 146 x 9.5 mm (2 gang) Supplied with 2 screws M3.5 for BS boxes

Pack	Cat.Nos	British Standard socket outlets	Pack
		<b>13 A - 250 V</b> √. Conform to BS 1363-2 and SASO No LIC 204830	
10	6 170 40	1 gang unswitched	10
5	6 170 45	2 gang unswitched	
10	6 170 41	1 gang single pole switched	10
5	6 170 46	2 gang single pole switched	10
10	6 170 42	1 gang single pole switched + neon	10
5	6 170 47	2 gang single pole switched + neon	10
10	6 171 41	1 gang single pole switched with external rocker	
5	6 171 46	2 gang single pole switched with inboard rockers	10
5	6 170 49	2 gang single pole switched with red cover + neon	
10	6 170 43	1 gang double pole switched	10
5	6 170 48	2 gang double pole switched	
		15 A - 250 V Conform to BS 546	
10	6 170 50	1 gang unswitched	10
10	6 170 51	1 gang single pole switched	10
10	6 170 52	1 gang single pole switched + neon	10





fused connection units (continued) cable outlets, accessories, surface-mounting boxes

#### Belanko™ cover plates, blanking plates











6 1	71 31	+ 6	170	42
-----	-------	-----	-----	----

6 133 51

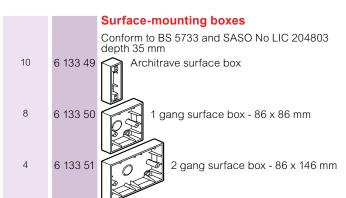
6 171 51

6 171 55

Pack	Cat.Nos	Cable outlets
		Conform to BS 5733 and SASO No LIC 204840
10	6 170 85	20 A - 250 V√
10	6 170 86	45 A - 250 V√

	Fixing accessories		
100	6 171 30	Screw caps	
2	6 171 31	Splash-proof cover Mainly for socket protection IP44 with or without plug engaged Space inside: 86 x 86 mm (for Belanko, Mallia and Synergy products)	

Pack	Cat.Nos	Cover
		1 gang
5	6 171 50	Horizontal beige
5	6 171 51	Vertical beige
5	6 171 55	Horizontal taupe
5	6 171 56	Vertical taupe
		2 gang
		- 39
5	6 171 52	Horizontal beige
5	6 171 53	Vertical beige
5	6 171 57	Horizontal taupe
5	6 171 58	Vertical taupe





### Notes



### **L**legrand

Legrand Singapore Showroom 15 Jalan Kilang Barat #07-05 Frontech Centre Singapore 159357

Tel: + 65 6861 2234 Fax: + 65 6416 1580

Email: customerhub.sg@legrand.com.sg

www.legrand.com.sg